INTERNATIONAL PACIFIC



D. Vracin



Improving Discard Mortality Rate estimates of Pacific halibut (*Hippoglossus stenolepis*) in the directed longline fishery

Claude L. Dykstra¹, Anna Simeon¹, Timothy Loher¹, Ian J. Stewart¹, Allan C. Hicks¹, Nathan Wolf², Bradley P. Harris², and Josep V. Planas¹,

> ¹ International Pacific Halibut Commission, Seattle, WA ² Alaska Pacific University, Anchorage, AK

NOAA FISHERIES Saltonstall – Kennedy Grant NA17NMF4270240

Directed Longline Fishery: Discard Mortality

- Sublegal (<32") Pacific halibut must be discarded with minimal injury.
- Acceptable releases include careful shake, hook straightening, or cutting the gangion.
- Survival ultimately depends upon handling.
- Discard mortality rates (DMRs) are an estimate of the fish that are expected to die after release.
- DMRs are calculated from viability data collected by at sea observers.
- The mortality associated with discarding Pacific halibut in both the directed and non-directed fisheries is estimated annually and incorporated into Pacific halibut assessment and management.



INTERNATIONAL PACIFIC HALIBUT COMMISSION

Discard Mortality of Pacific halibut

 DMRs and their uncertainty contribute to uncertainty in total mortality estimates and translate into *a priori* adjustments to expected mortality in the upcoming year, and thereby to the catch limits that are assigned to each harvest sector.



- Individual variability in terms of post release mortality is expected depending on injuries and stresses incurred as well as on the basal physiological condition of the fish.
- This project looks to improve DMR estimates and better understand their physiological underpinnings, while providing strategies to improve the survival of released fish.



INTERNATIONAL PACIFIC HALIBUT COMMISSION

Study Objectives

- A. Develop injury profiles for different hook release techniques (careful shake, hook straightening, gangion cutting, hook stripper) and associate injury profiles to physiological condition.
- B. Investigate influences of injury level and physiological condition on post-release survival.
- C. Test the application of electronic monitoring (EM) in associating hook release techniques to survival on vessels without observer coverage



INTERNATIONAL PACIFIC HALIBUT COMMISSION

- Vessel
 - F/V Kema Sue (80' longliner)
 - Internal ramp to slide fish to work area
 - EM System aboard (3 cameras, same configuration as the current EM EFP in AK, installed by AMR, reviewed by PSMFC)
- Area
 - southeast of Chignik, AK









INTERNATIONAL PACIFIC HALIBUT COMMISSION

- Study design
 - Three sets (8 skates/set) per day, total of 36 sets
 - Hook release techniques (randomly assigned per skate):
 - Hook straighten (dropped during trial sets, sublegals do not have enough weight for this technique to work)
 - Careful shake (x 5 skates)
 - Gangion cut (x 1 skates)
 - Hook stripper (occasional miss at the roller) (x 2 skates)





INTERNATIONAL PACIFIC HALIBUT COMMISSION

- Fish Sampling (all sizes)
 - Weight
 - Fork length
 - Hooking injury



Severity	Code	Description
Minor	NO	No apparent injury.
	со	Cheek only (not through skin).
	OL	Jaw only (but not clear through the jaw).
	TL	Torn lip (skin covering external portion of jaw), cheek not punctured.
	тс	Torn cheek, small hole through cheek only.
Moderate	L	Torn jaw, either side. Little or no tearing in cheek.
	CJ	Cheek and jaw. Tear in cheek extending through jaw.
	EY	Hook penetrated eye.
Severe	TF	Torn face. Torn though cheek and jaw, like above, but large flap of side of head is ripped/missing.
	SJ	Split jaw. Lower jaw is split laterally.
	JB	Jig body. Fish snagged by hook somewhere on body other than head.
	HL	Jig head. Fish snagged by hook in the head (not through mouth).
	TS	Torn snout. Upper jaw is split laterally, usually tearing through the snout as well.
Unknown	UN	Injury unknown or unrecorded.



INTERNATIONAL PACIFIC HALIBUT COMMISSION

- Fish Sampling: <33" (84cm)
 - Fat content determination
 - Blood sample (stress hormones, metabolites, ions)
 - Fin clip (genetic sexing)
 - Vitality (minor, moderate, poor, dead)
 - Wire tagged (long term survival) and released.
 - 80 minor injury fish (<32") randomly targeted for sPAT (near term survival 96 days)









INTERNATIONAL PACIFIC HALIBUT COMMISSION

- Other parameters tracked
 - Water temperature (bottom and surface)
 - Air temperature
 - Fish temperature
 - Time on deck
 - Soak time
 - Depth
 - Sea state










INTERNATIONAL PACIFIC HALIBUT COMMISSION

Results: A) *Relationship between handling practices and injury levels*

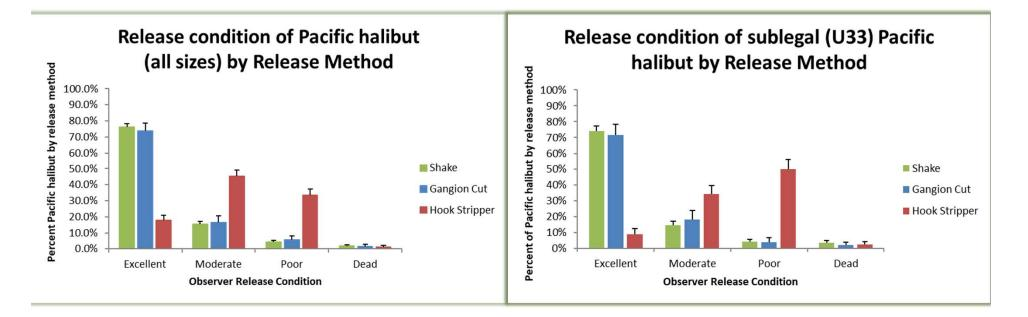
• Physical injuries (profile) associated with release techniques (careful shake, gangion cut, hook stripping).





INTERNATIONAL PACIFIC HALIBUT COMMISSION PICES 2019: W2 - 10/18/2019 - DMR

Results: A) *Relationship between handling practices and injury levels*





INTERNATIONAL PACIFIC HALIBUT COMMISSION

A) Relationship between handling practices and injury levels and physiological condition of released Pacific halibut

- Physiological condition of released fish
 - Condition factor indices
 - Fat content
 - Blood stress

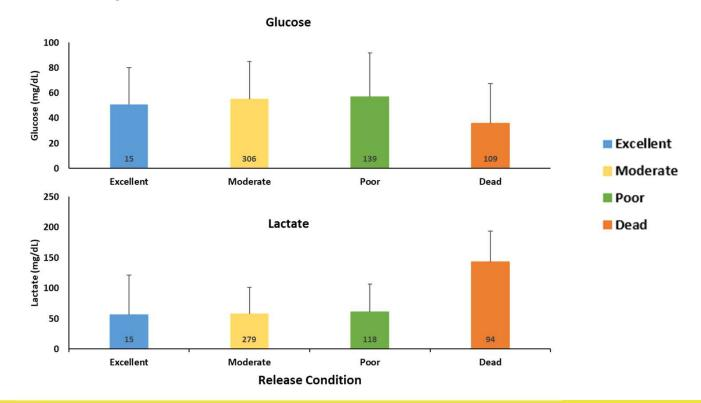






INTERNATIONAL PACIFIC HALIBUT COMMISSION

Blood parameters by release condition

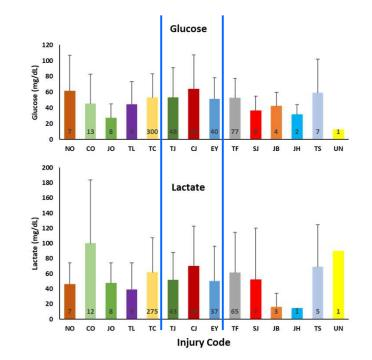




INTERNATIONAL PACIFIC HALIBUT COMMISSION

Blood parameters by injury code

Code	Description		
NO	No apparent injury.		
co	Cheek only (not through skin).		
OL	Jaw only (but not clear through the jaw).		
TL	Torn lip (skin covering external portion of jaw), cheek not punctured.		
тс	Torn cheek, small hole through cheek only.		
LΊ	Torn jaw, either side. Little or no tearing in cheek.		
CJ	Cheek and jaw. Tear in cheek extending through jaw.		
EY	Hook penetrated eye.		
TF	Torn face. Torn though cheek and jaw, like above, but large flap of side of head is ripped/missing.		
SJ	Split jaw. Lower jaw is split laterally.		
JB	Jig body. Fish snagged by hook somewhere on body other than head.		
н	Jig head. Fish snagged by hook in the head (not through mouth).		
TS	Torn snout. Upper jaw is split laterally, usually tearing through the snout: well.		
UN	Injury unknown or unrecorded.		



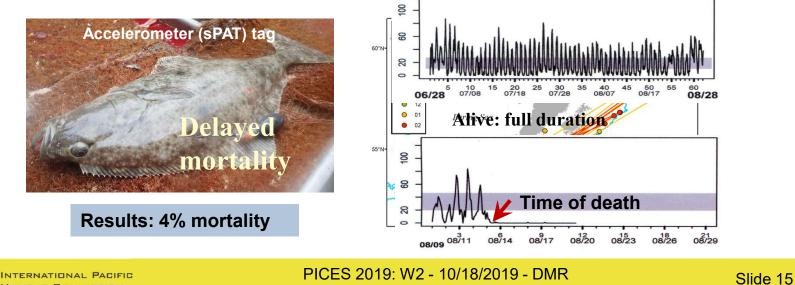


INTERNATIONAL PACIFIC HALIBUT COMMISSION PICES 2019: W2 - 10/18/2019 - DMR

ALIBUT COMMISSION

B) Relationship between physiological condition postcapture and survival post-release as assessed by tagging

- Accelerometer tags or sPATs (n=79): only fish in excellent condition
- Wire tags (n=1,048): including all handling practices and release conditions



C) Applicability of electronic monitoring (EM) in DMR estimation

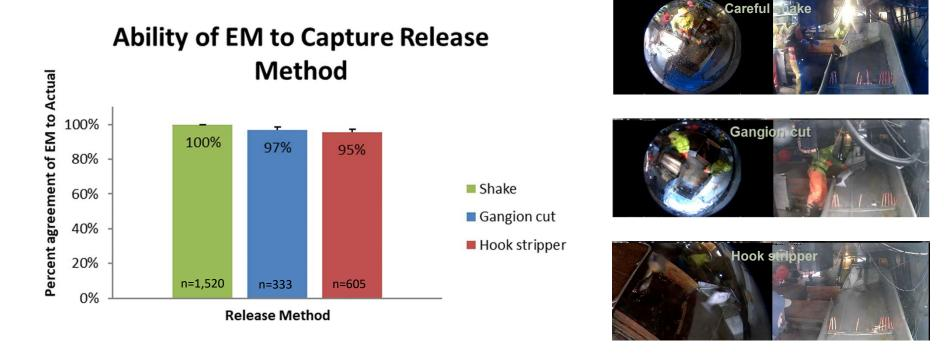
- Deployed EM system on a longline vessel
- Video recorded fish handling events during capture
- This will allow us to determine injury profile by release method





NTERNATIONAL PACIFIC HALIBUT COMMISSION

Results: *C)* Applicability of electronic monitoring (EM) in DMR estimation





INTERNATIONAL PACIFIC HALIBUT COMMISSION PICES 2019: W2 - 10/18/2019 - DMR

Conclusions:

- Injury profile by each hook release method established.
- Physiological profile post-capture being established.
- Initial survival post-release affirmed as 4% for Pacific halibut in excellent condition.
- Capability of EM for determination of release method demonstrated.
 - Injury profile will enable algorithms for estimating DMR on vessels with EM.
- Develop guidelines for best release practices
 - Build on these results
 - Survival of larger fish (non-directed longline fleets)
 - Different hook sizes (bycatch mortality in other fleets)



INTERNATIONAL PACIFIC HALIBUT COMMISSION

Acknowledgements:

- Saltonstall-Kennedy Grant No. NA17NMF4270240 in partnership with Alaska Pacific University
- Skipper and crew of the F/V Kema Sue
- IPHC office and field staff





TORRE OF COMMUNICATION





INTERNATIONAL PACIFIC HALIBUT COMMISSION

PICES 2019: W2 - 10/18/2019 - DMR





INTERNATIONAL PACIFIC HALIBUT COMMISSION

PICES 2019: W2 - 10/18/2019 - DMR