Seasonal forecasts for the timing of lobster landings

Andrew Pershing, Katherine E. Mills, Christina M. Hernandez Gulf of Maine Research Institute

Nicholas R. Record Bigelow Laboratory for Ocean Sciences



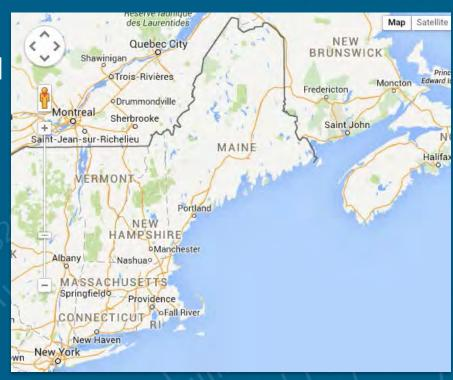




Outline



- 2012: when good lobsters go bad
- Is the phenology of landings tied to temperature?
- Can we predict landings phenology?
- Forecasts

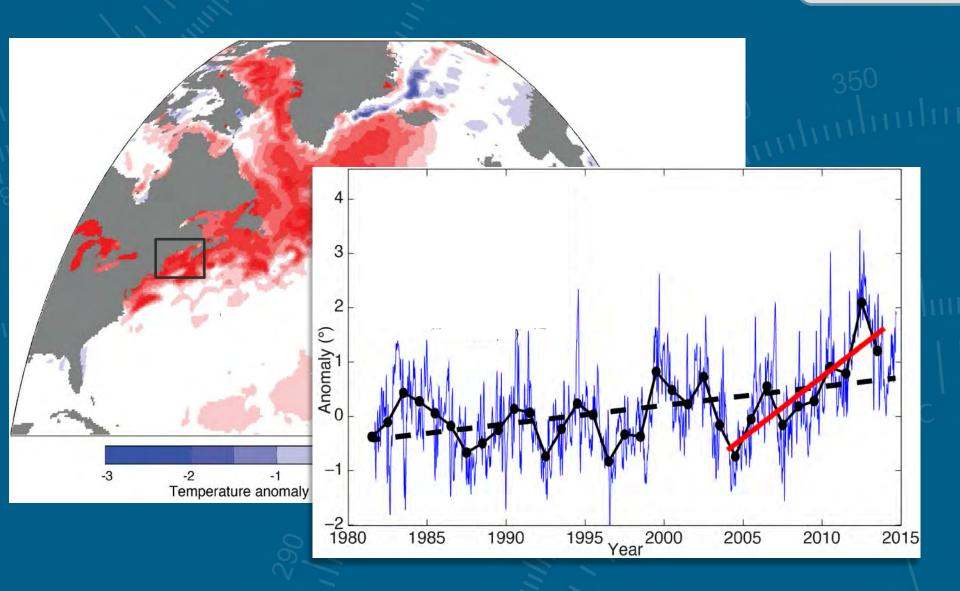






2012 Ocean Heatwave

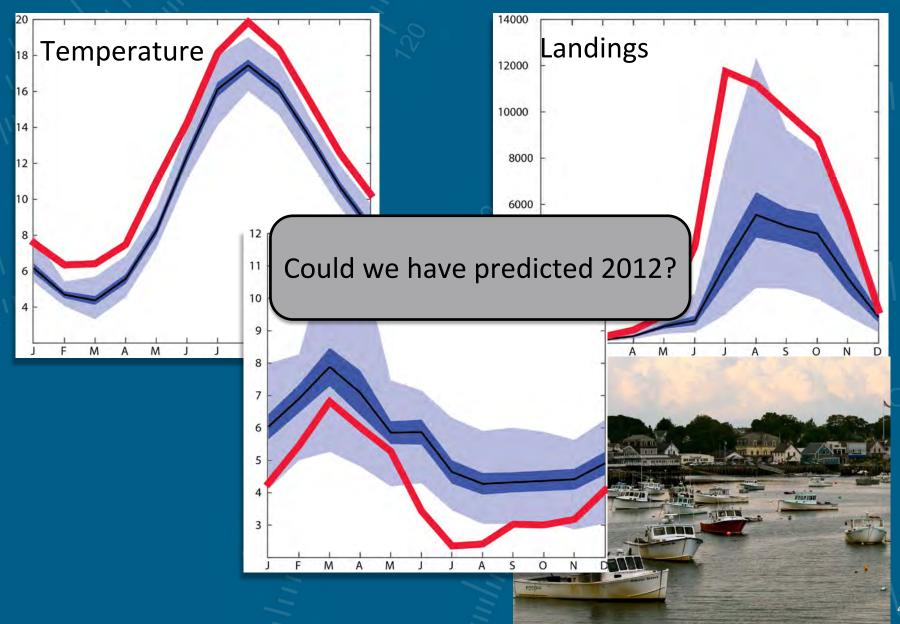




Mills et al. (2013)Fisheries management in a changing climate: lessons from the 2012 ocean heat wave. O

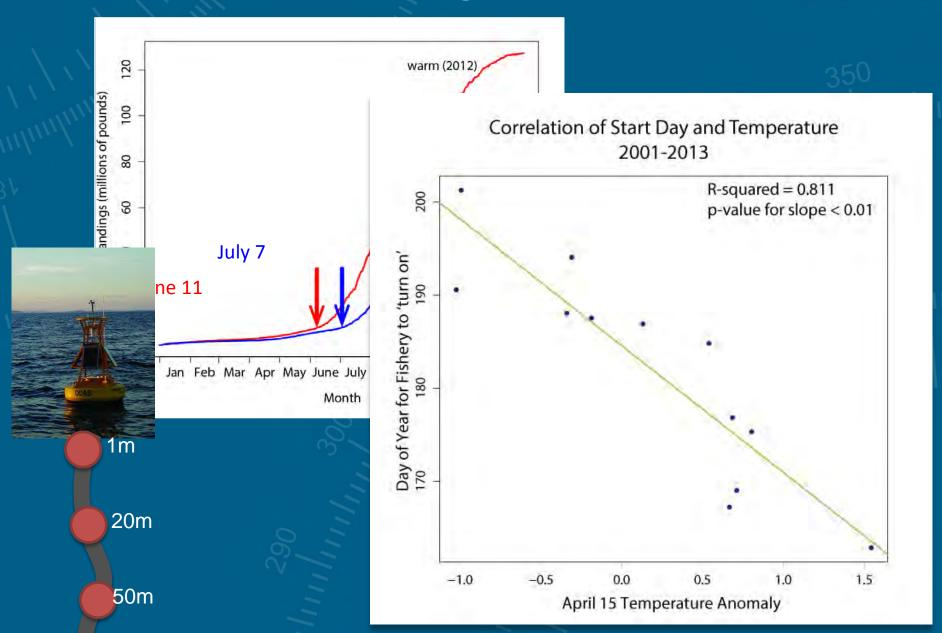
2012 Ocean Heatwave





Temperature and Landings

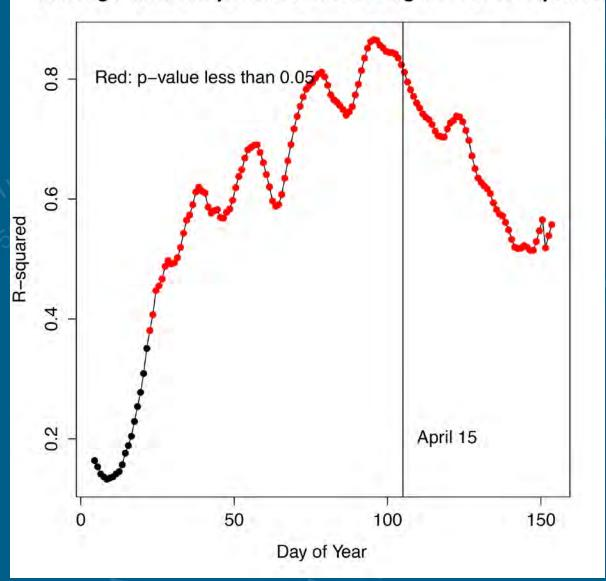




Predictability








Predictability






20m

50m

March

Predictability







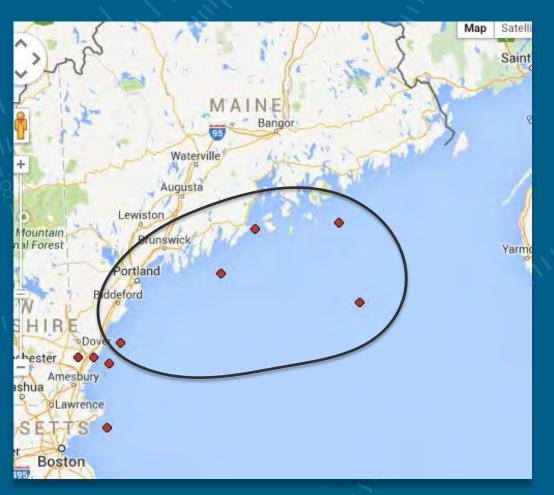
Predictability Gulf of Maine Research Institute 1m 20m 50m

April

March

Operational Forecasts





- linear models for 5 buoys + average
- randomly draw model coefficients and apply
- http://neracoos.org/ yields probability of start date in a time window





Hindcasts



Early Season

2009

Late Season

	Extremely Early	Very Early	Early	Nor	al	Late	Very Late	Extremely Late
March 1	0%	0%	0.97%	93.4	%	5.67%	0.07%	0%
March 15	0%	0%	1.69%	83.(%	14.62%	0%	0%
April 1	0%	0%	2.45%	42.2	%	54.87%	0.45%	0%
April 15	0%	0%	1.77%	76.	%	21.56%	0.18%	0%
May 1	0%	0%	13.35%	82.1	%	4.4%	0%	0%
May 15	0%	0%	19.05%	77.	%	3.35%	0%	0%
6/-	12 6/	19 6/2	26 7.	/3	71	10 7/	17 7/3	24 7/31

Forecast

First

Last Forecast

Hindcasts



Early Season

2012

Late Season

	Extremely Early	Very Early	Early	Normal	Late	Very Late	Extremely Late
March 1	47.74%	51.4%	0.85%	0%	0%	0% 0%	
March 15	81.74%	17.92%	0.34%	0%	0%	0%	0%
April 1	73.61%	26.27%	0.13%	0%	0% 0%		0%
April 15	88.34%	11.45%	0.21%	0%	0%	0%	0%
May 1	77.3%	21.57%	1.13%	0%	0%	0%	0%
May 15	19.72%	70.65%	9.63%	0%	0%	0%	0%
	12 6/	19 6/2	26 7/	/3 7/	10 7/	17 7/2	24 7/3

First Forecast Last Forecast

Hindcasts



Early Season

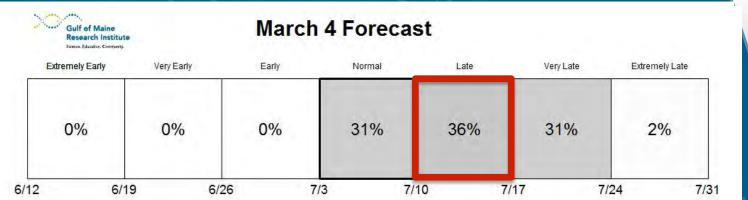
2003

Late Season

	Extremely Early	Very Early	Early	Normal	Late	Ve	Late	Extremely Late
March 1	0%	0%	20%	39.3%	36.97%	3	3%	0%
March 15	0%	0%	0%	20%	52.15%	23)2%	3.93%
April 1	0%	0%	17.86%	9.15%	52.43%	18	l1%	2.15%
April 15	0%	0%	0%	19.64%	42.71%	26	?7%	11.37%
May 1	0%	0%	0%	33.48%	39.95%	2	7%	1.87%
May 15	0%	0%	0.13%	57.79%	25.45%	14	25%	2.39%
6/12 6/19 6/26			26 7/	/3 7/	10 7/	17	7/:	24 7/31

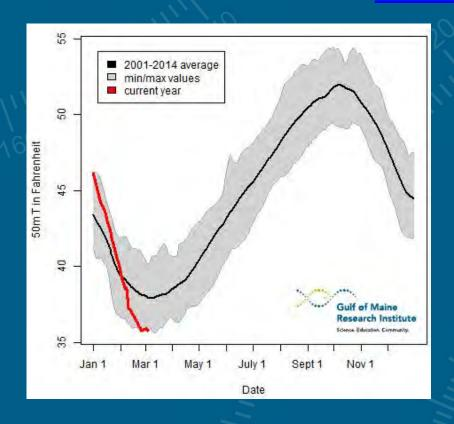
First Forecast Last

Forecast





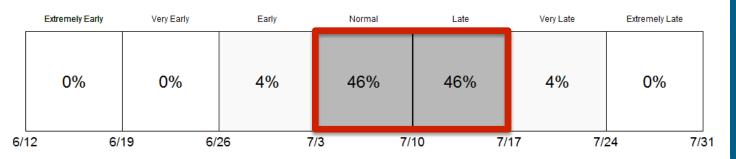
www.gmri.org/lobster-forecast



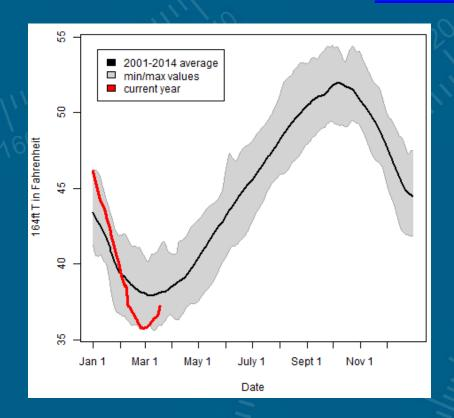
- 3/4—cold water
- predicting late season

March 18 Forecast





www.gmri.org/lobster-torecas



- 3/18—warming
- shift towards normal

Conclusion

- Phenology matters, at least for lobsters and lobstermen
- Simple model can give 2-3 month forecast
 - better at early years than late
 - max skill in late April
- Questions:
 - can we push the forecasts earlier?
 - how can the industry react?









